Date:


# Worksheet One A

This worksheet accompanies slide 4 of Presenting 1.ppt

#### Describing

Describe the picture to your partner. Do not show them the picture. Use the empty box to draw the picture your partner describes to you.





Date:


# Worksheet One B

#### This worksheet accompanies slide 4 of Presenting 1.ppt

#### Describing

Describe the picture to your partner. Do not show them the picture. Use the empty box to draw the picture your partner describes to you.





# Worksheet Two

This worksheet accompanies slide 5 of Presenting 1.ppt

#### Is it complete?

Read each sentence. If the sentence is complete, color in the "Yes!" box. If the sentence is incomplete, color in the "No" box.

# Is it a complete sentence?

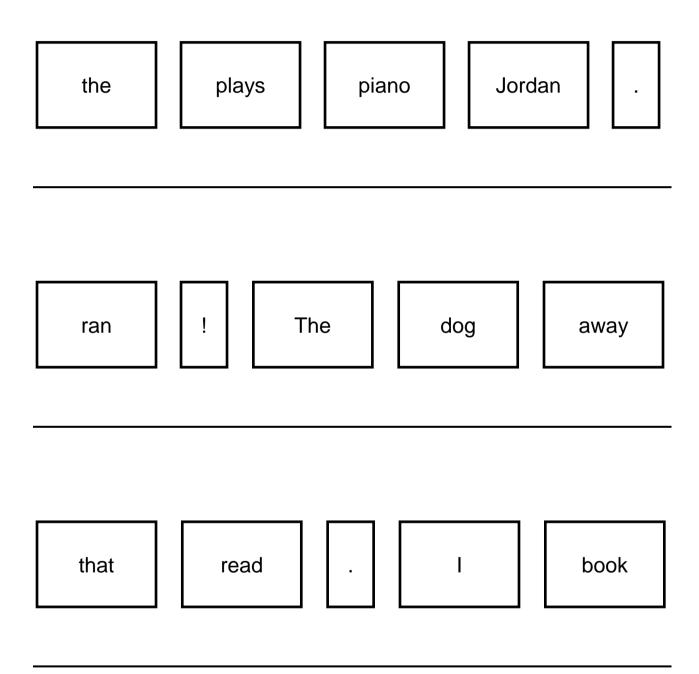
Jill ate an apple.	Yes!	No
to the store.	Yes!	No
His dog is smart.	Yes!	No
We went to the	Yes!	No
Joe and Megan are on the	Yes!	No

# Worksheet Three

This worksheet accompanies slide 6 of Presenting 1.ppt

#### Making complete sentences

Use the words in each line to make a complete sentence. Write the sentence on the line below the words.



#### Name:

Date:

