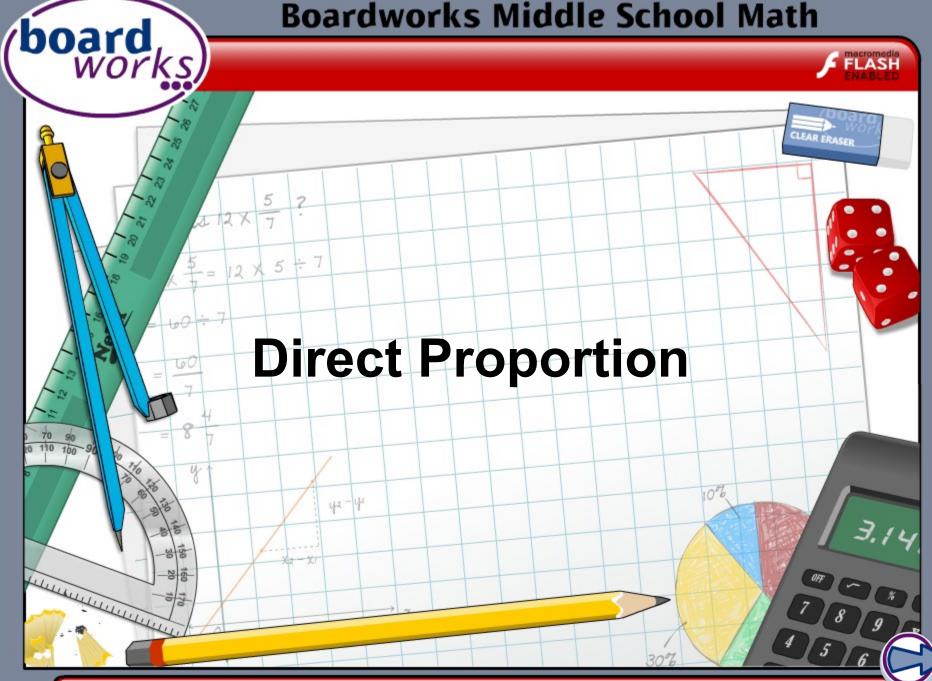
Boardworks Middle School Math



Information



Common core icons



This icon indicates a slide where the Standards for Mathematical Practice are being developed. Details of these are given in the Notes field.



Slides containing examples of mathematical modeling are marked with this stamp.



2 of 8

This icon indicates an opportunity for discussion or group work.

C

The Standards for Mathematical Practice outlined in the

Common Core State Standards for Mathematics describe varieties of expertise that mathematics educators at all levels should seek to develop in their students.

These are:

- 1) Make sense of problems and persevere in solving them.
- 2) Reason abstractly and quantitatively.
- 3) Construct viable arguments and critique the reasoning of others.
- 4) Model with mathematics.
- 5) Use appropriate tools strategically.
- 6) Attend to precision.
- 7) Look for and make use of structure.
- 8) Look for and express regularity in repeated reasoning.



This icon indicates that the slide contains activities created in Flash. These activities are not editable.



This icon indicates teacher's notes in the Notes field.



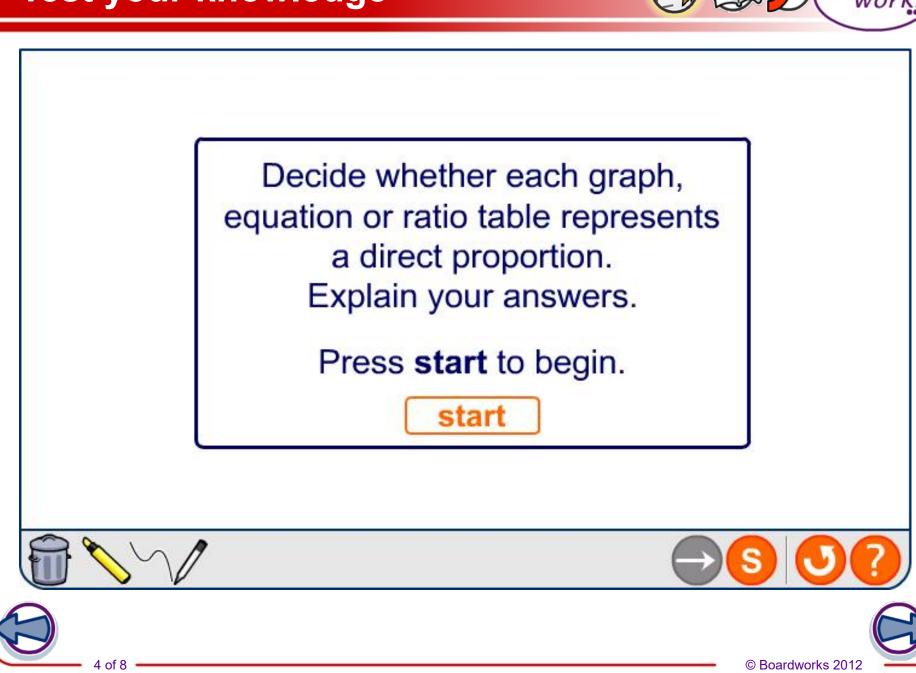
© Boardworks 2012

Marine green turtles have been known to swim 300 miles in 10 days. Imagine that a sea turtle does this while moving at a constant speed. Write an equation to show the relationship between the number of days (x) it takes the turtle to swim y miles.

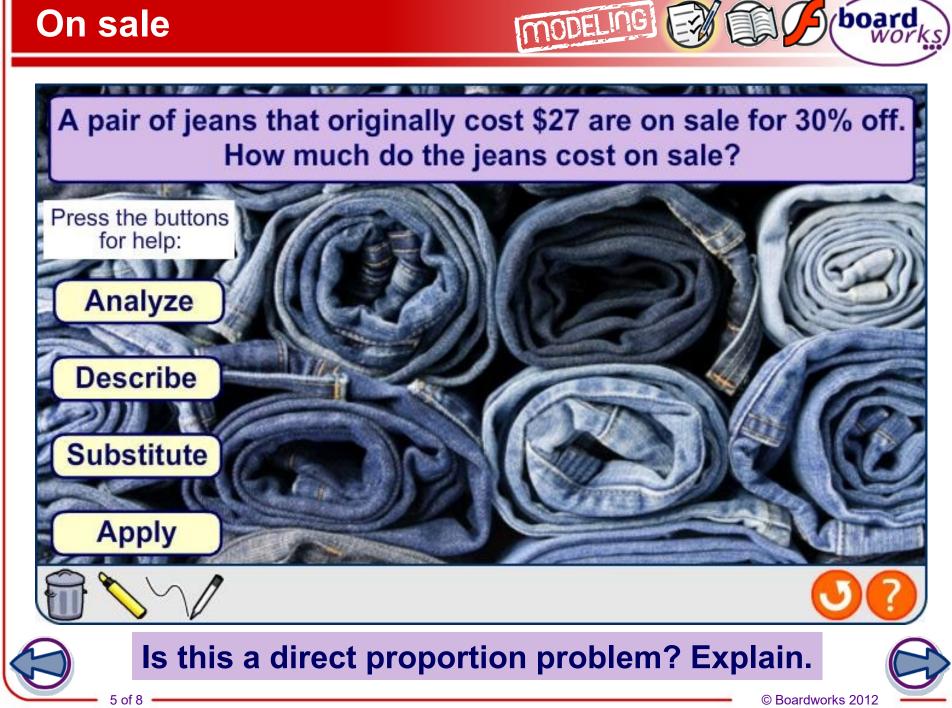
MODELING

board





On sale



board works

Proportion and percentages modeling

Say the jeans are only 20% off. Can we use the same equation to find the discount amount?

In this equation, the constant of proportionality is k =\$27. The discount amount is *y*, and the percentage decrease is *x*.

We can substitute different values for *x* to find the discount amount at different markdowns.

Complete the table:

Remember to convert percentages to decimals!

Would a graph of this equation pass through the origin?



board

Try it out

7 of 8

The value of Frank's house has gone up by 20% since last year. If the house was worth \$250,000 last year, how much is it worth now?

y = kx

increase = original cost × percentage increase

- = \$250,000 × 0.2
- = \$50,000

Is this the answer the question is looking for?

MODELING

The new value = \$250,000 + \$50,000

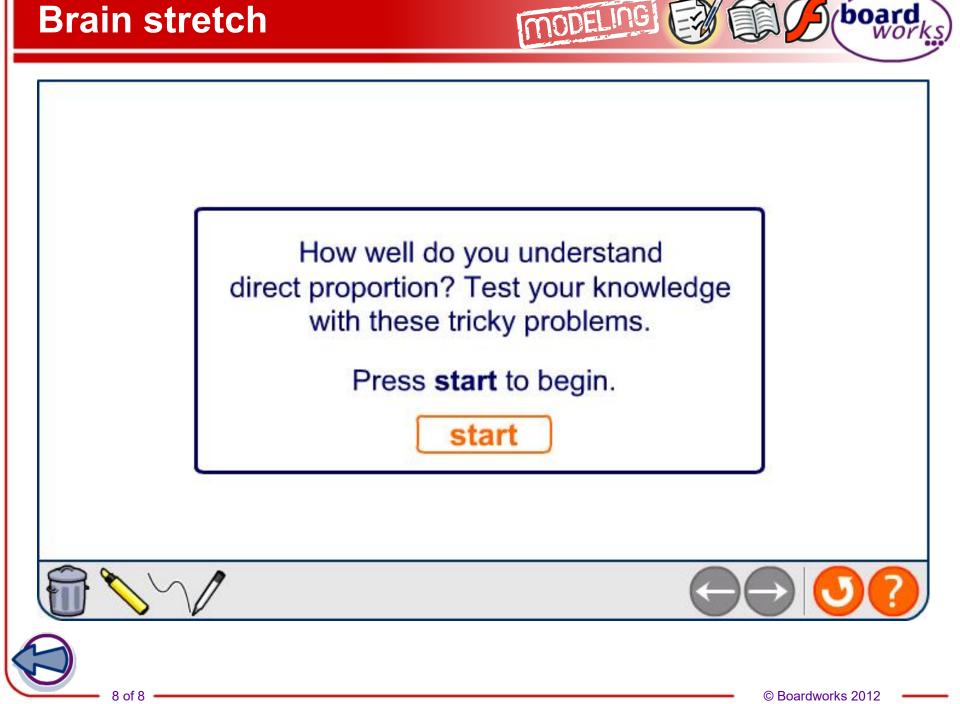
= \$300,000



board

HOUSE

H



board