Boardworks Middle School English

Speaking and Listening

board works

Information





This icon indicates that the slide contains activities created in Flash. These activities are not editable.



This icon indicates that a worksheet accompanies the slide.



This icon indicates that a slide contains audio.



This icon indicates teacher's notes in the Notes field.



This icon indicates coverage of the Language Standards.

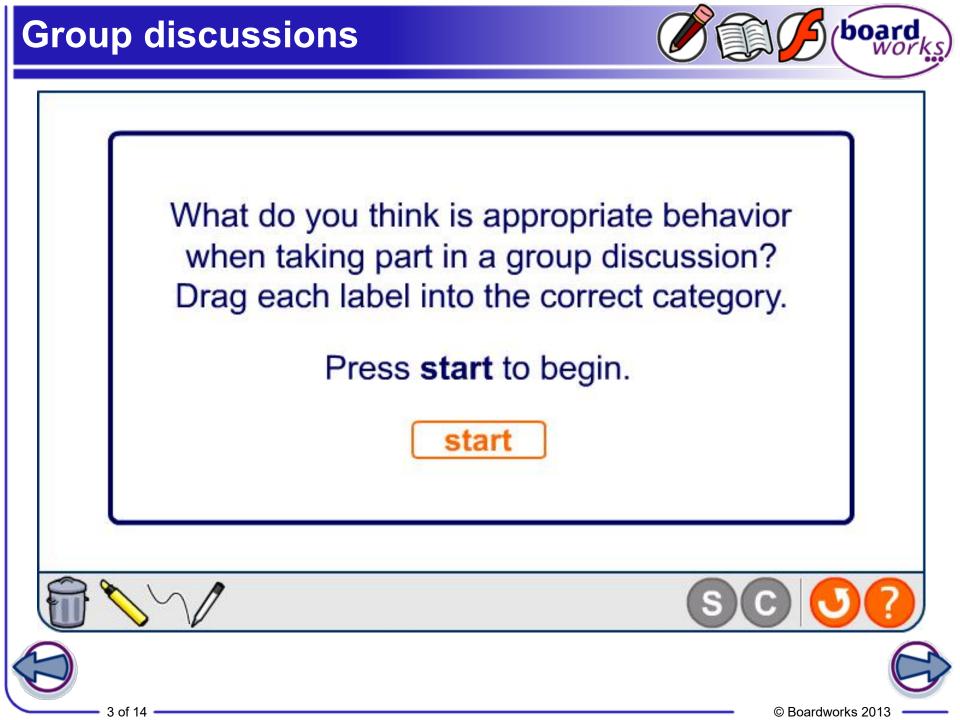


This icon indicates an opportunity for collaboration or group work.

College and Career Readiness Standards for Speaking and Listening:

1. Prepare for and participate effectively in a range of conversations and collaborations with diverse partners, building on others' ideas and expressing their own clearly and persuasively.





Being prepared



How should you prepare for a group discussion?

Begin by researching the topic you are going to discuss. There are many different resources you could use:

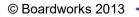
- books
- newspaper articles online articles.
- podcasts

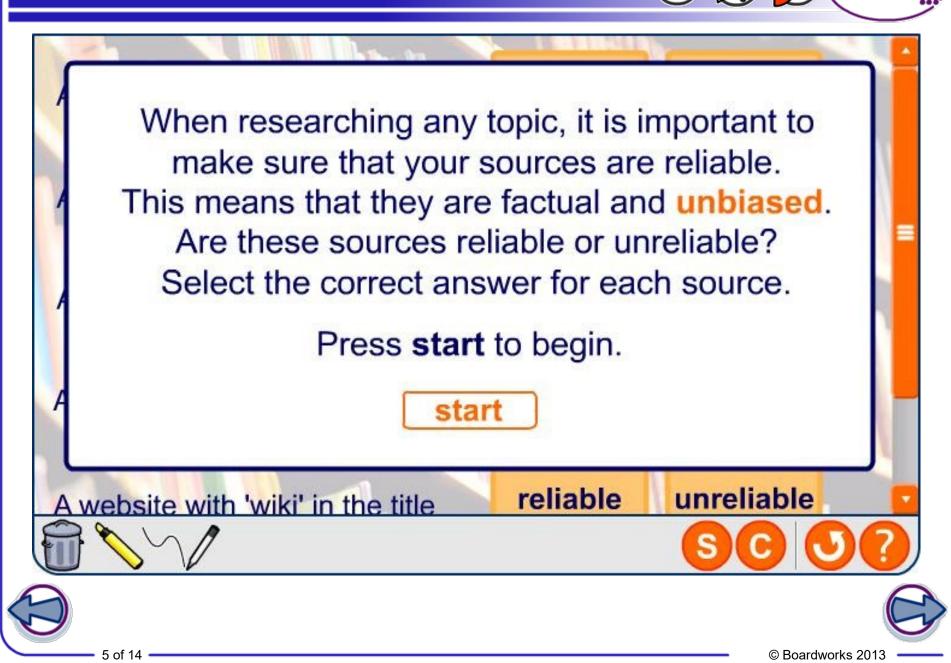
You could even speak to someone you know who is an expert on the topic.

Take note of anything you find out that you may want to mention during the group discussion. As you learn more about the topic, consider what your own thoughts and opinions are.



4 of 14





board



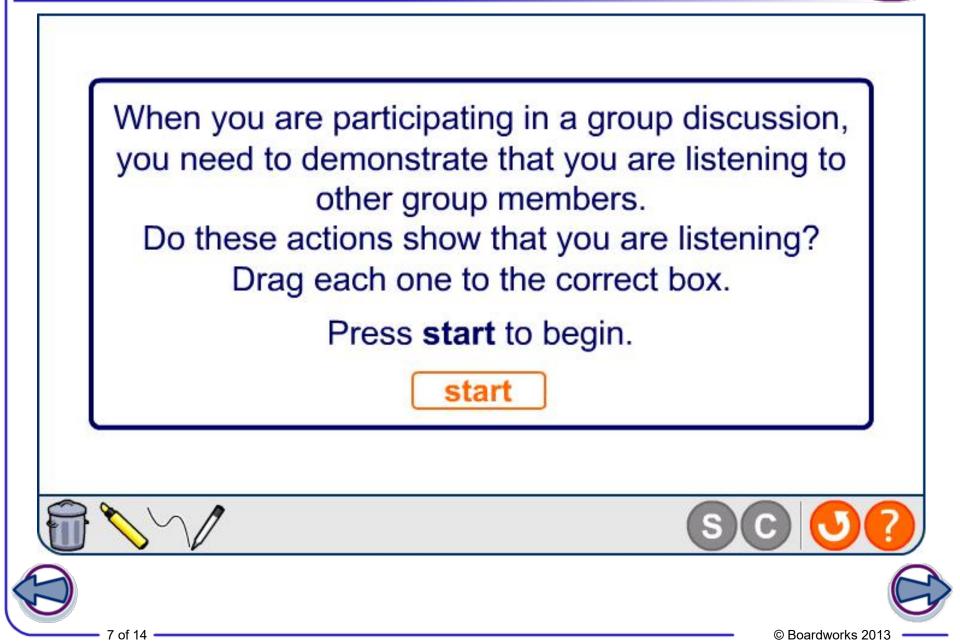
Before you begin a group discussion, you may need to make some decisions:

- What is the aim of your discussion? It may be to find something out, such as what students think about violence in films, or to decide something, such as the theme for a party.
- Is there a deadline for your discussion? When must you come to a conclusion?
- Do you need people to perform specific roles within the discussion?
 Should someone lead the discussion or take notes?





6 of 14





When participating in a group discussion, it is important to listen carefully to other people's ideas.

Your responses should show that you understand the subject and have reflected on what others have said.



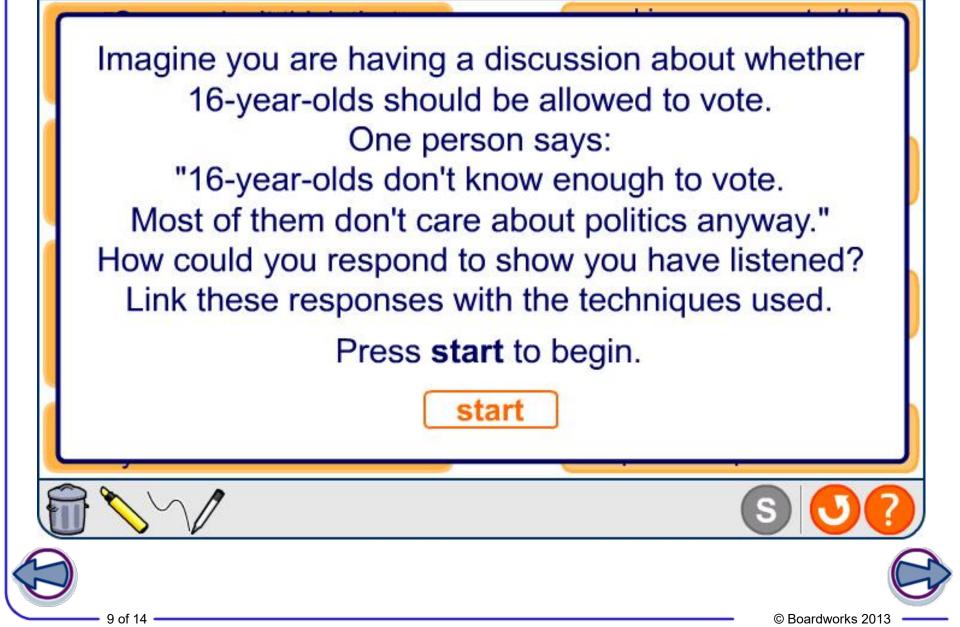
How can you respond in a way that shows you have been listening during a discussion?

- Paraphrasing to confirm that you have understood.
- Making comments that relate to the points being made.
- Asking questions that expand on the points being made.
- Connecting different ideas that have been shared.











Questions can help to clarify opinions, gain further information and work out how different ideas are connected.

There are two types of question: open and closed.

Closed questions only require short answers, and often begin with "when," "who" or "where." For example, "where did you go on vacation?"

Open questions encourage more detailed answers, and often begin with "why" or "how." For example, "why did you go there?"

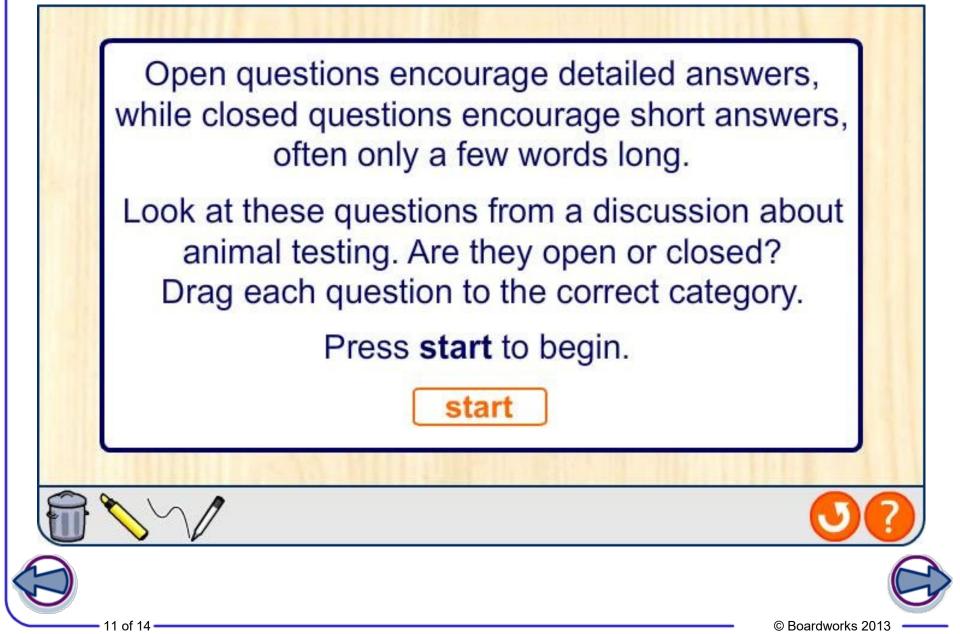




Which type of question is most useful in group discussions?







Speaking



How can you contribute positively to a group discussion?

- Show enthusiasm and speak with confidence.
- Offer relevant information, ideas and opinions.
- Keep points short to give others the opportunity to speak.
- Ask questions to keep everyone involved.

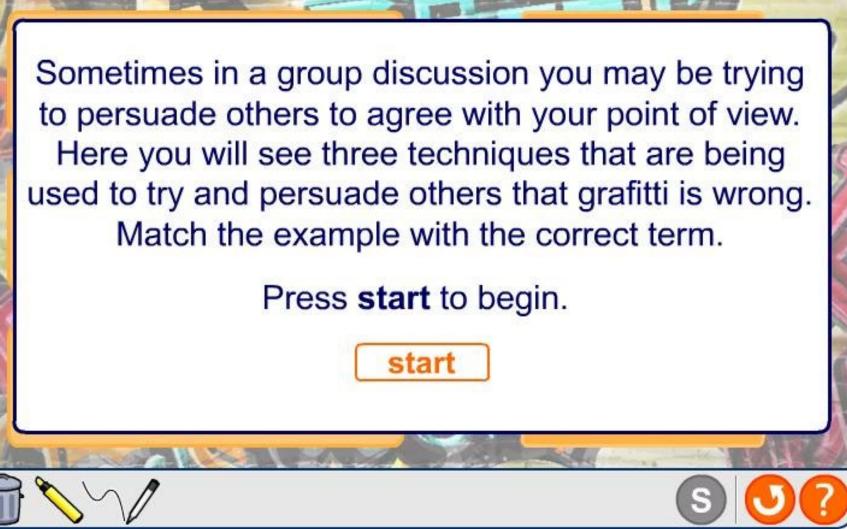


What should you avoid doing?

- Moving away from the topic.
- Criticizing or laughing at other people's ideas.

- Interrupting others.
- Not speaking and letting others do the work.







13 of 14



In order to have a successful discussion, it is a good idea to select a topic that is interesting and challenging.

Split into groups and select a topic to research and discuss using the skills you have learned.

Here are some topic ideas to get you started:

- Stricter gun control laws would make America safer.
- Under-18s should not be allowed on social networking sites.
- Professional athletes should be paid less.
- Zoos are cruel and should be closed.
- Schools should require students to wear uniforms.



