

#### Information





This icon indicates that the slide contains activities created in Flash. These activities are not editable.



This icon indicates that a slide contains audio.



This icon indicates coverage of the Language Standards.



This icon indicates that a worksheet accompanies the slide.



This icon indicates teacher's notes in the Notes field.



This icon indicates an opportunity for collaboration or group work.

### College and Career Readiness Standards for Writing:

- 7. Conduct short as well as more sustained research projects based on focused questions, demonstrating understanding of the subject under investigation.
- 8. Gather relevant information from multiple print and digital sources, assess the credibility and accuracy of each source, and integrate the information while avoiding plagiarism.

2 of 12 — © Boardworks 2013

# Conducting a research project



Conducting a research project involves many steps.

The first step is selecting an appropriate topic to research.

Make sure that your topic is not too broad (covering too much information) or too narrow (covering too little information).

Write a question about your topic to guide your research, for example:

**Topic:** Youth Violence

Research question: Have social networks caused an increase in violence among youths?

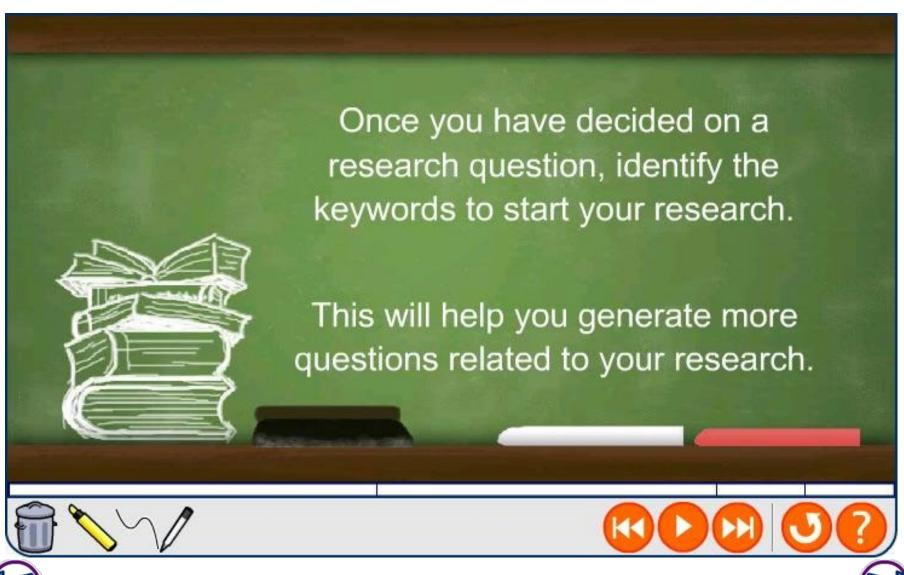


## Keywords









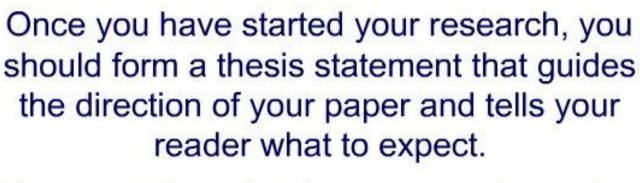
4 of 12

### Thesis statements









You can write a thesis statement by turning your research question into a statement.

Press start to begin.

start









### **Search for sources**



Providing support from multiple sources will give your writing more **credibility**. Your readers will see that your ideas are supported by experts and factual evidence.

What type of sources should you use for a research paper?

Where can you look for sources?

Use the keywords you identified to search for sources that are directly related to your research question.





### Which source?







Different research topics often require different types of sources. Determine which source would be most helpful in writing the following research papers.

Press start to begin.

start











7 of 12 — © Boardworks 2013

### Relevant research



As you read through your sources, highlight information that relates to your main idea. Record relevant quotations, statistics, examples and facts.

Record information you think might be relevant to your topic on index cards or in an outline.

You should also write down the bibliographical details of each source to make writing your Works Cited page easier.



What details do you need to write a Works Cited page?



## Check for reliability



It is important to choose sources that are reliable and relevant to your research question. When selecting sources, follow these guidelines:

Check that the source has a known author.

Check that the author is an authority on the subject: an expert, a firsthand witness, etc.

Check the date of publication to make sure you have the most recent information.

Check to see if the author has listed credible sources of his or her own.



## **Using sources**








SOI

As you discover facts and examples you would like to use in your paper, you will need to decide how you want to present these ideas.

Press on the buttons on the left to learn more about the methods of incorporating source information into your own writing.

Press **start** to begin.

start







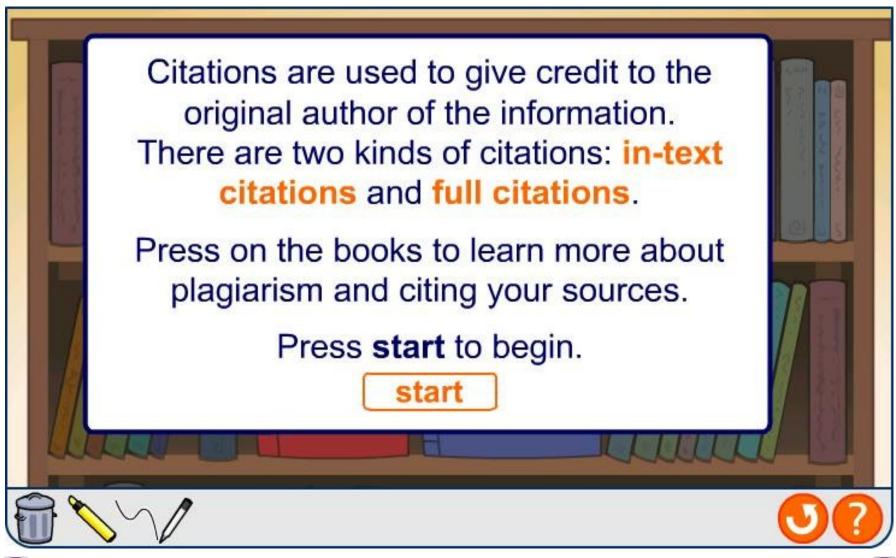


# Citing and plagiarism













11 of 12 \_\_\_\_\_\_\_ © Boardworks 2013

# Research paper checklist







Use this checklist to remind yourself of the steps you can take when planning, researching and writing a paper.

Press the boxes to add a check next to each step that you have completed.

Press start to begin.

start





