

#### Information



#### Common core icons



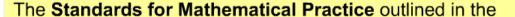
This icon indicates a slide where the Standards for Mathematical Practice are being developed. Details of these are given in the Notes field.



Slides containing examples of mathematical modeling are marked with this stamp.



This icon indicates an opportunity for discussion or group work.



Common Core State Standards for Mathematics describe varieties of expertise that mathematics educators at all levels should seek to develop in their students.

#### These are:

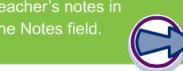
- 1) Make sense of problems and persevere in solving them.
- 2) Reason abstractly and quantitatively.
- 3) Construct viable arguments and critique the reasoning of others.
- 4) Model with mathematics.
- 5) Use appropriate tools strategically.
- 6) Attend to precision.
- 7) Look for and make use of structure.
- 8) Look for and express regularity in repeated reasoning.



This icon indicates that the slide contains activities created in Flash. These activities are not editable.



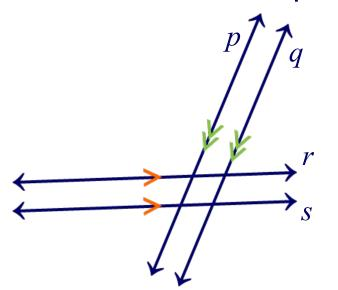
This icon indicates teacher's notes in the Notes field.



#### Classifying lines



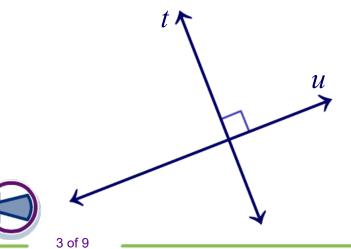
Parallel lines are coplanar and never intersect.



In the figure, the > and >> symbols mark corresponding parallel lines.

Parallel lines are written using the  $\parallel$  symbol, e.g.,  $r \parallel s$ .

Perpendicular lines intersect at right angles.



In the figure, the right angle symbol, marks perpendicular lines.

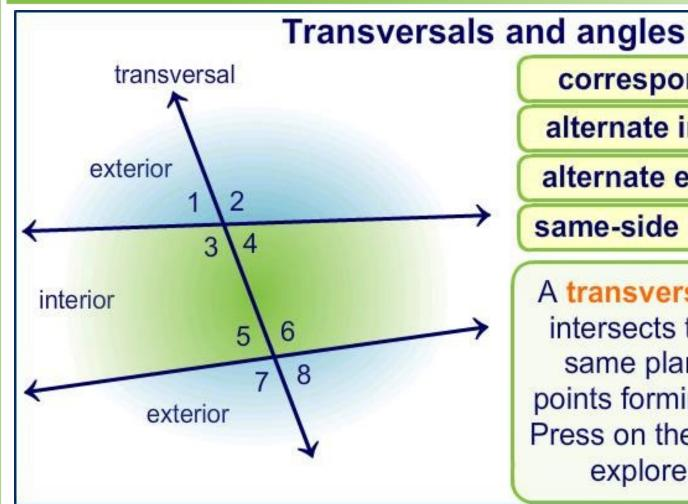
Perpendicular lines are written with the  $\bot$  symbol, e.g.,  $t \bot u$ .



#### Transversals in general







corresponding angles

alternate interior angles

alternate exterior angles

same-side interior angles

A transversal is a line that intersects two lines in the same plane at different points forming eight angles. Press on the terms above to explore the angles.





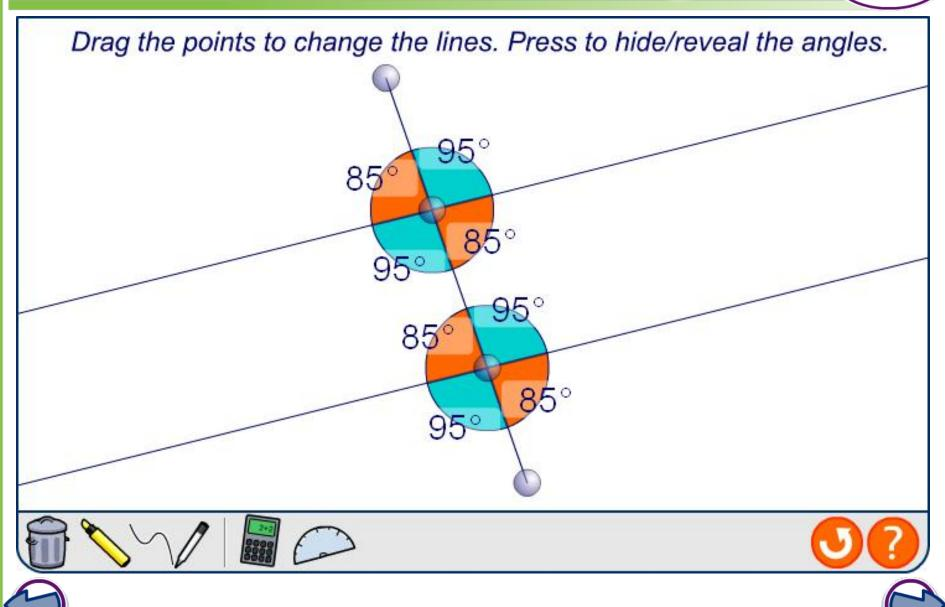




## Transversals of parallel lines







5 of 9

#### **Angle terms**





#### Match the angle terms with the correct figures

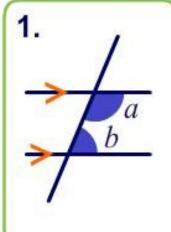
complementary angles

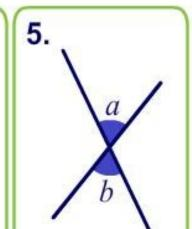
same-side interior angles

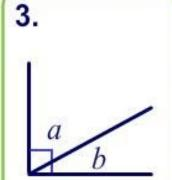
vertical angles

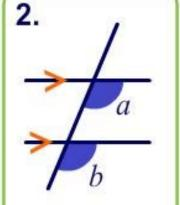
corresponding angles

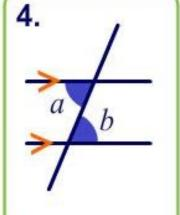
alternate interior angles



















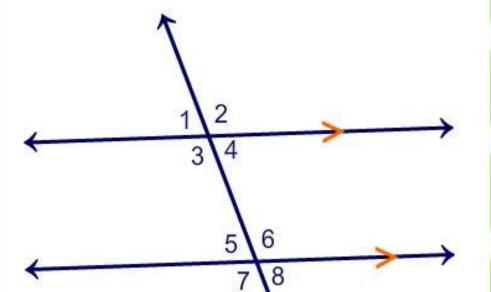


#### Corresponding angles postulate









corresponding angles postulate

alternate interior angles theorem

alternate exterior angles theorem

same-side interior angles theorem





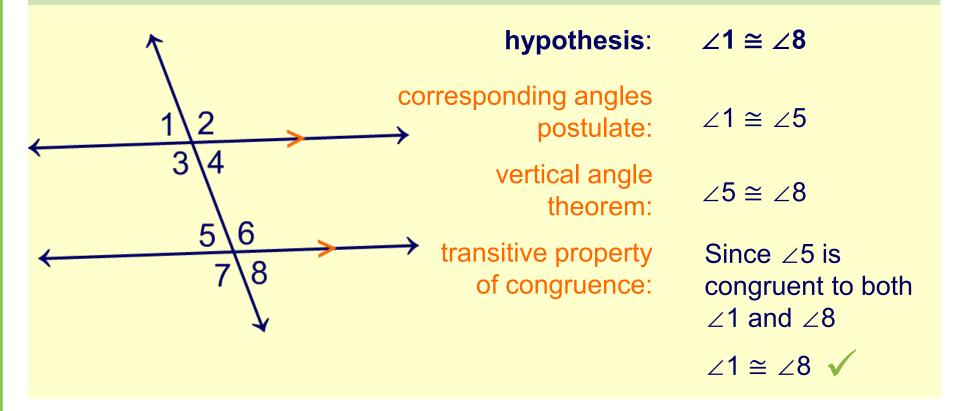




### Proving angle relationships



# What can you say about the relationship between angles 1 and 8? Prove it.



Can you prove any other relationships between angles in the figure?





#### **Summary activity**



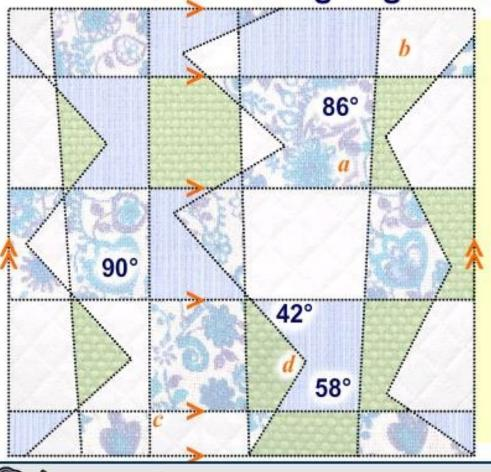








## Find the missing angles in the quilting pattern



Find the missing angles a, b, c, d in the quilting pattern.

Press on the angles to see the solutions.





