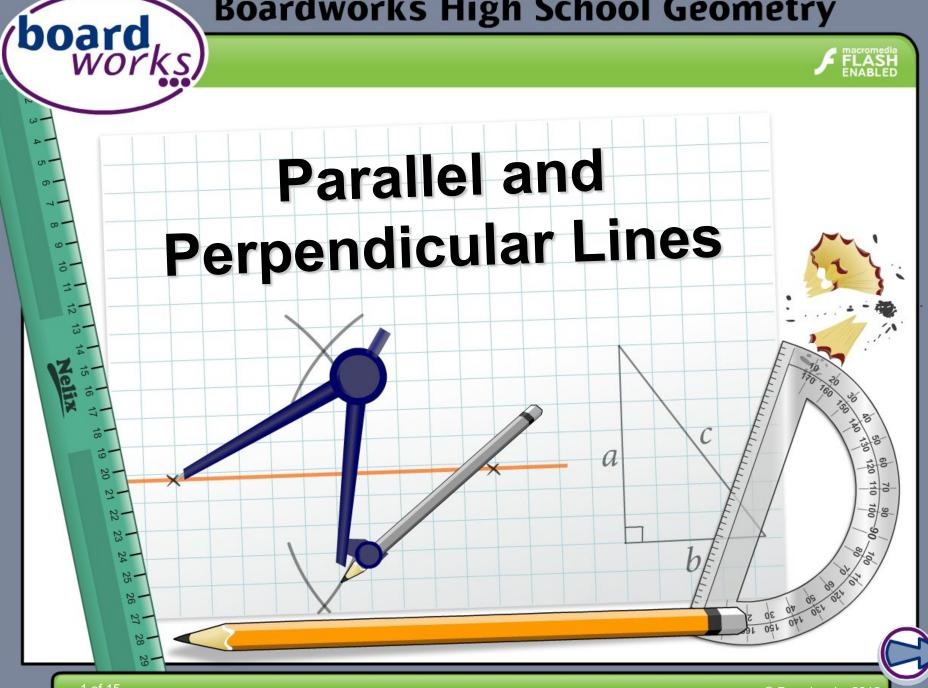
Boardworks High School Geometry



1 of 15

© Boardworks 2012

Information



Common core icons



This icon indicates a slide where the Standards for Mathematical Practice are being developed. Details of these are given in the Notes field.



Slides containing examples of mathematical modeling are marked with this stamp.



This icon indicates an opportunity for discussion or group work.



The Standards for Mathematical Practice outlined in the

Common Core State Standards for Mathematics describe varieties of expertise that mathematics educators at all levels should seek to develop in their students.

These are:

- 1) Make sense of problems and persevere in solving them.
- 2) Reason abstractly and quantitatively.
- 3) Construct viable arguments and critique the reasoning of others.
- 4) Model with mathematics.
- 5) Use appropriate tools strategically.
- 6) Attend to precision.
- 7) Look for and make use of structure.
- 8) Look for and express regularity in repeated reasoning.



This icon indicates that the slide contains activities created in Flash. These activities are not editable.



This icon indicates teacher's notes in the Notes field.



© Boardworks 2012



© Boardworks 2012

A conditional statement has the form "if x, then y."

- *x* is called the **hypothesis**.
- *y* is called the **conclusion**.

Name a conditional statement from geometry.

The corresponding angles postulate:

If... ...two parallel lines are cut by a transversal... then... function in the second second





The **converse** of a statement is given by exchanging the hypothesis and conclusion.

Find the converse of the corresponding angles postulate.

The corresponding angles postulate:

...two parallel lines are cut by a transversal... then... corresponding angles are congruent.

The converse of the corresponding angles postulate:

If... corresponding angles are congruent...

then...

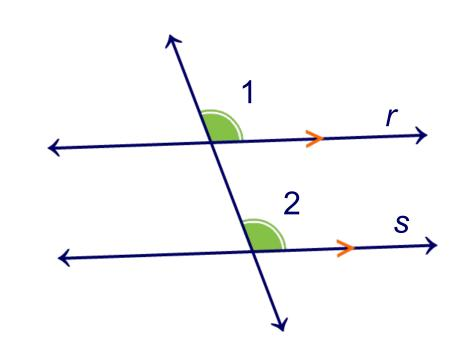
...two parallel lines are cut by a transversal.



If...



Converse of the corresponding angles postulate: If two lines are cut by a transversal such that corresponding angles are congruent, then the two lines are parallel.



hypothesis: $\angle 1 \cong \angle 2$

conclusion: $r \parallel s$

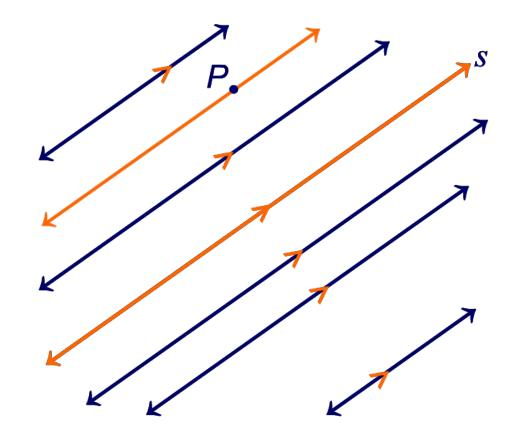




How many lines can be drawn that are parallel to *s*?

There is no limit.

How many lines can be drawn that are parallel to *s* and go through point *P*?

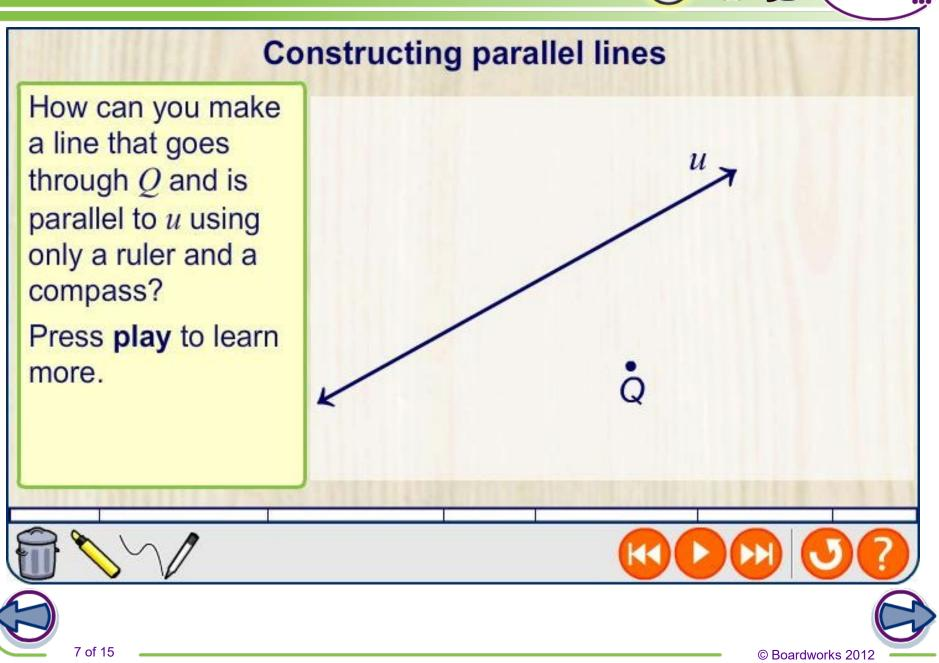


There is only one.

Parallel postulate: Through a point *P* not on line *s*, there is exactly one line parallel to *s*.



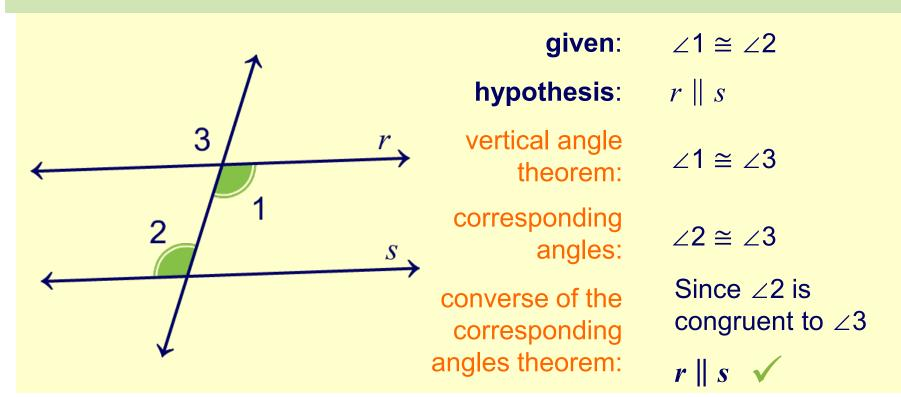




board



What can you say about the relationship between lines *r* and *s*? Prove it.

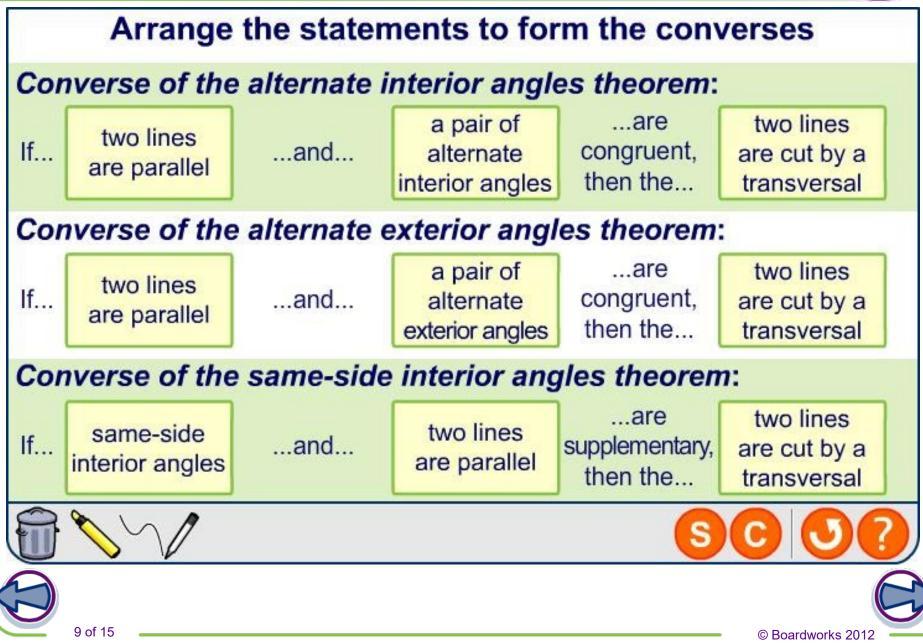


This is the converse of the alternate interior angle theorem.











© Boardworks 2012

Constructing parallel lines by folding

How can you construct parallel lines by folding a piece of paper?

Press **play** to find out more.



10 of 15

Constructing perpendicular lines (1)

Constructing a perpendicular segment from a point on a line segment Press play to see how to construct a perpendicular segment from the point P on line segment \overline{AB} using a ruler and a B compass.

board

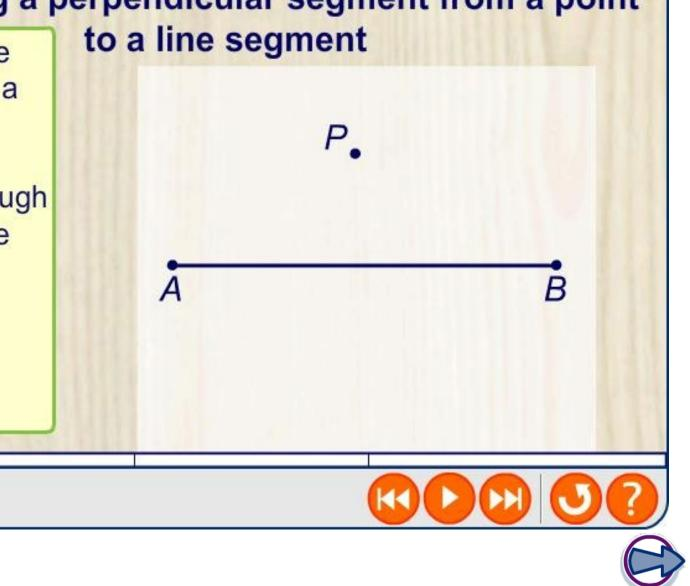
© Boardworks 2012

11 of 15

Constructing perpendicular lines (2)

Constructing a perpendicular segment from a point

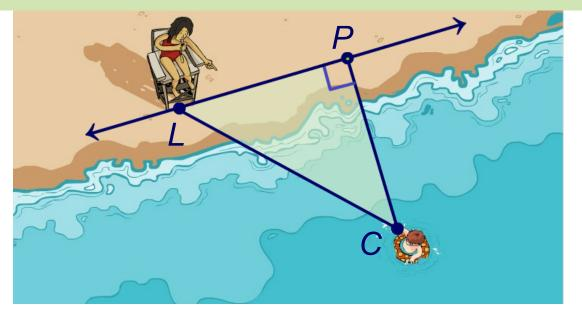
Press **play** to see how to construct a line segment perpendicular to segment \overline{AB} through point *P* not on the given segment using a ruler and a compass.



board

© Boardworks 2012

A lifeguard on the beach sees a child in trouble. Swimming is much slower than running, so how should the lifeguard get to the child in order to minimize the distance she swims to rescue the child?



hint: draw a diagram.

board

Represent the beach as a line and the child and the lifeguard as points.

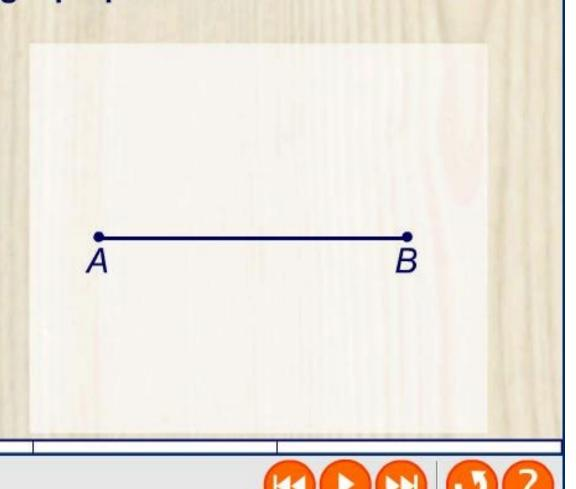
The shortest segment from a point to a line is always perpendicular to the line. She should run to point P, then swim to the child to minimize the distance swum.





Constructing a perpendicular bisector

The perpendicular bisector of a segment is the perpendicular line that intersects the segment at its midpoint. Press play to see how to construct a perpendicular bisector.




board

© Boardworks 2012




14 of 15

Angles in origami



Origami is the art of folding paper a type of geometric construction. See how parallel and perpendicular lines are made in the start of making an origami rose. Press the forward arrow to begin.





board