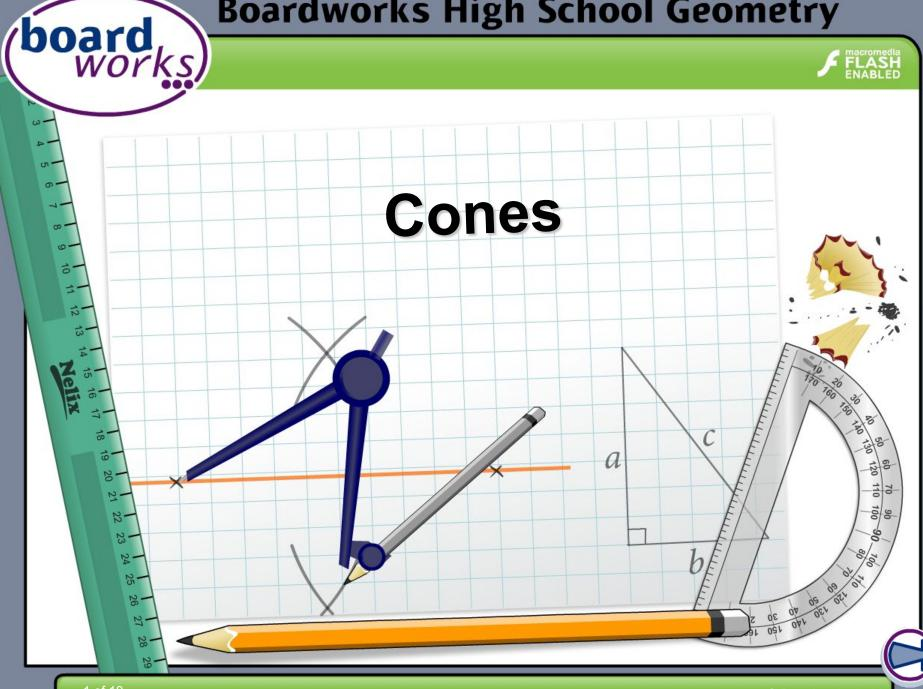
# **Boardworks High School Geometry**



© Boardworks 2012



#### **Common core icons**



This icon indicates a slide where the Standards for Mathematical Practice are being developed. Details of these are given in the Notes field.



Slides containing examples of mathematical modeling are marked with this stamp.



This icon indicates an opportunity for discussion or group work.



#### The Standards for Mathematical Practice outlined in the

Common Core State Standards for Mathematics describe varieties of expertise that mathematics educators at all levels should seek to develop in their students.

These are:

- 1) Make sense of problems and persevere in solving them.
- 2) Reason abstractly and quantitatively.
- 3) Construct viable arguments and critique the reasoning of others.
- 4) Model with mathematics.
- 5) Use appropriate tools strategically.
- 6) Attend to precision.
- 7) Look for and make use of structure.
- 8) Look for and express regularity in repeated reasoning.



This icon indicates that the slide contains activities created in Flash. These activities are not editable.



This icon indicates teacher's notes in the Notes field.

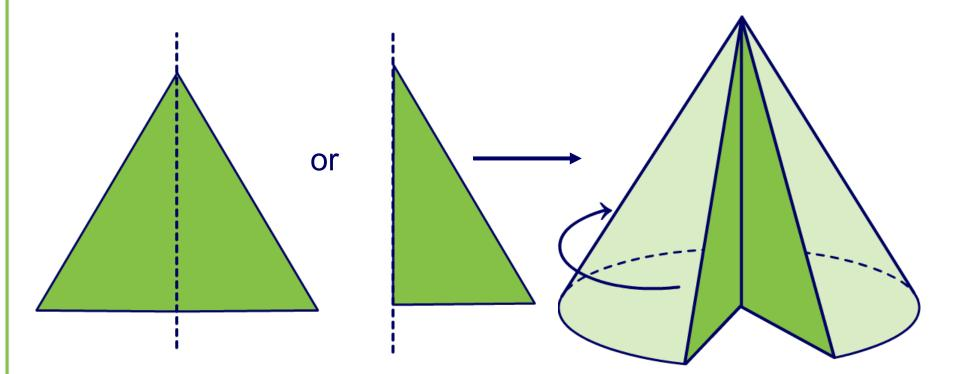


#### © Boardworks 2012



A cone is a pyramid with a circular base.

A cone can be created by rotating a triangle around an axis.



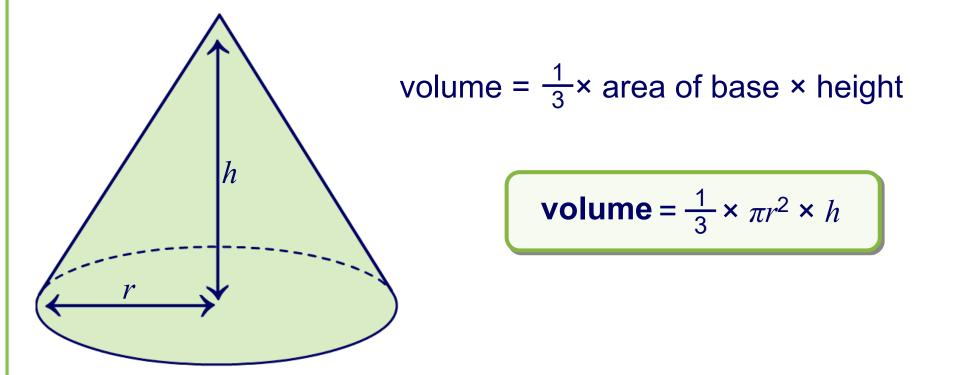




#### Volume



A cone is a type of pyramid. The volume of a pyramid can be found by multiplying the area of the base by the height and dividing by 3.







## Finding the volume of a cone

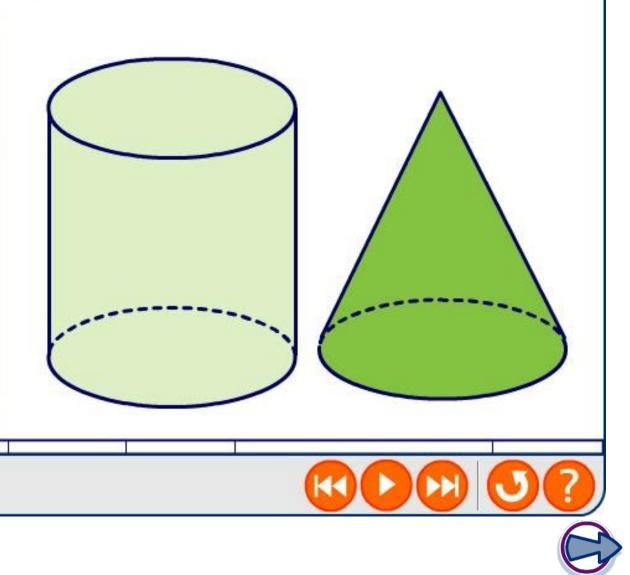


© Boardworks 2012

#### Finding the volume of a cone

How are the formulas for the volume of a cone and the volume of a cylinder related?

Press "play" to find out.



### Volume of ice cream cones





Two sizes of ice cream cones are 20 cm tall, but their volumes are 188.5 cm<sup>3</sup> and 335.1 cm<sup>3</sup>.

Marcus is designing a dispenser for the cones and needs to find the radii of the two sizes of cone.

Marcus thinks their radii are 6 cm and 8 cm.

#### Why is he wrong?

You may need the formula:  $V = \frac{1}{3}\pi r^2 h$ 

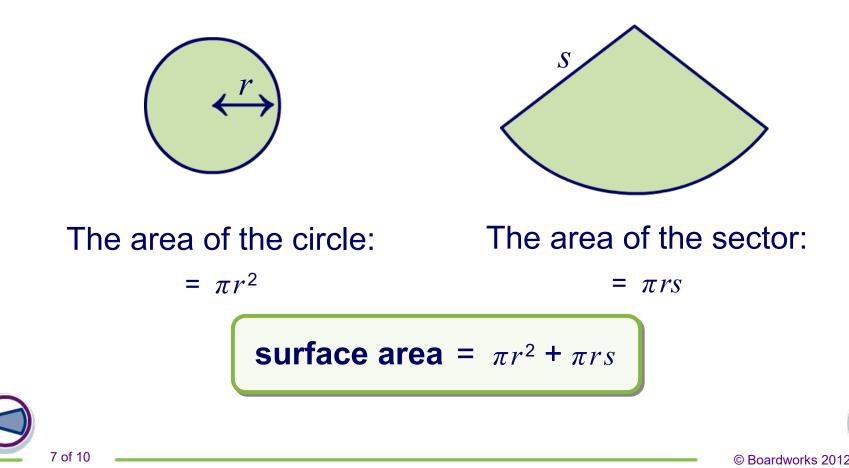




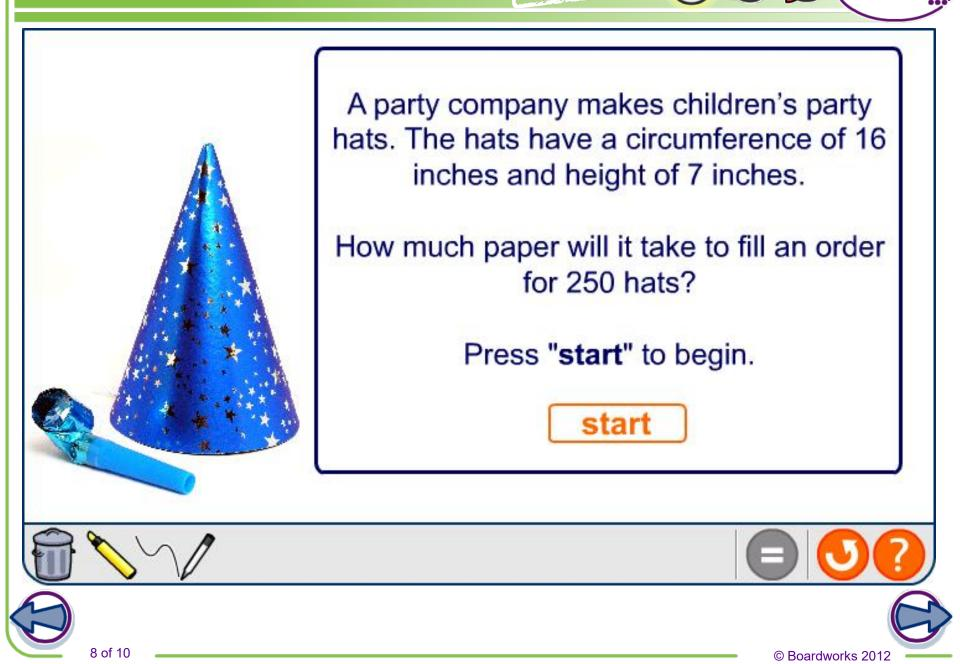


The surface area of a cone equals the surface area of the base plus the surface area of the curved face.

Below is the base and curved face of a cone.



### **Conical hats**

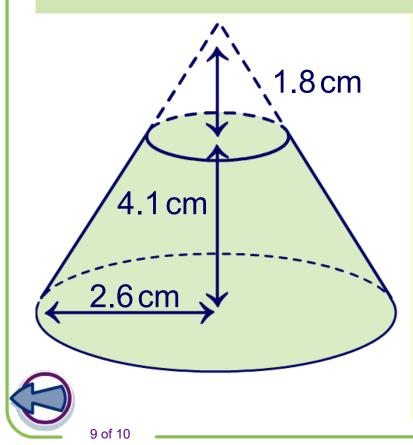


board



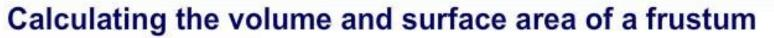
# A **frustum** is a portion of a cone with the top sliced off parallel to the base.

Here is a frustum of a cone. Its top is 2 cm in diameter. Calculate its volume to the nearest hundredth.



find volume A (large cone):  $V_{\rm A} = \frac{1}{3} \times \pi (2.6)^2 \times 5.9$  $V_{A} = 41.77$ find volume B (small cone):  $V_{\rm B} = \frac{1}{3} \times \pi 1^2 \times 1.8$  $V_{\rm R} = 1.88$ find volume of frustum:  $V = V_{A} - V_{B}$  $V = 39.89 \text{ cm}^3$ 

© Boardworks 2012



An hourglass can be thought of as two congruent frustums connected by their tops.

Press "**play**" to see how to calculate the surface area and volume of the hourglass shown.





10 of 10

board